

EARTHBOUND

PET

2022 - 2023



OUR STORY

Earthbound is a family run business with over 75 years of collective experience within the textile manufacturing trade.

In our infancy, the business started trading in the 1980's under our first company with our focus being on producing clothing lines for large scale 'make to order' contracts in the UK and overseas with some of the biggest retailers and wholesalers across Europe.

In our development, the business quickly became a market leader in setting new trends, designs and placing a huge emphasis on quality control alongside customer service.

This working ethos and meticulous attention to detail established our reputation within the market.

After many years focusing on the clothing trade, in 2005 the family changed the business direction to focus on a young and growing pet accessory market in the UK.

This was the start of Earthbound as a new business.

The initial aim was to transfer the skills and experience learned from the clothing trade across to the pet industry and to utilise the fabrics, styles and trends that had served the family well in the clothing trade.

The transfer across was seamless and the business quickly started to gain a foothold within the pet industry.

Fast forward to the present day, Earthbound is now an established market leader in the UK pet industry well known for our quality in producing a fantastic range of goods consisting of bedding, blankets, and accessories.

The company prides itself on having their entire bedding, blanket, bandana, and dog coat ranges manufactured by Earthbound within the UK whilst, making new inroads into using more sustainable production methods and fabrics with OEKO-TEX certification.

With an innovative focus on further developing the range and retaining our unique selling point of producing most of our products within the UK, we look to progressively grow and set new trends for years to come.



Distributore ufficiale Italia

De Wan srl Piazza San Carlo 132 10121 Torino

email: earthbound@delashop.it tel. 011-547917 mob. 320 2322870

Classic Round Beds	Page 4
Cushions	Page 15
Rectangular Beds	Page 24
Bone Oval Beds	Page 28
Memory Foam Beds	Page 28
Toys	Page 29
Terrier Tunnels	Page 29
Crate Mats	Page 30
Blankets	Page 32
Dog Coats	Page 34
Bandanas	Page 37
Leads & Collars	Page 38
Harnesses	Page 51

All beds are handmade and therefore, measurements can vary slightly .

No part of this catalogue may be reproduced in any form by print, photo print, microfilm or any other means without written permission .

Earthbound UK LTD



Traditional Tweed & Waterproof Bed Steel Grey

Size	Bed	Inner only
S	PF14902	IPF14902
M	PF14903	IPF14903
L	PF14904	IPF14904
XL	PF14905	IPF14905



(30°)

With Earthbound being one of the first to introduce a tweed range of fabrics to the pet industry more than a decade ago, it is now become a signature look associated with the Earthbound brand.

The Traditional Tweed range of beds is produced from tweed manufactured by carefully choosing multiple-coloured yarns to achieve a dynamic pattern and colour distinct to Earthbound. This results in an extremely warm and hard-wearing fabric which is combined with a soft cosy Sherpa fabric or our hard-wearing durable PVC fabric in a removable cushion to provide the unique look of beds Earthbound has become known for.

Measurements can vary slightly

Size	Length	Width	Height
S	51 cm	51 cm	23 cm
M	61 cm	60 cm	24 cm
L	76 cm	70 cm	25 cm
XL	84 cm	80 cm	26 cm



Traditional Tweed & Waterproof Bed Navy

Size	Bed	Inner only
S	PF4402	IPF4402
M	PF4403	IPF4403
L	PF4404	IPF4404
XL	PF4405	IPF4405



Traditional Tweed & Waterproof Bed Brown

Size	Bed	Inner only
S	PF4302	IPF4302
M	PF4303	IPF4303
L	PF4304	IPF4304
XL	PF4305	IPF4305



30%





Size	Bed	Inner only
S	PF4202	IPF4202
M	PF4203	IPF4203
L	PF4204	IPF4204
XL	PF4205	IPF4205





Traditional Tweed & Waterproof Bed Beige

Size	Bed	Inner only
S	PF4102	IPF4102
M	PF4103	IPF4103
L	PF4104	IPF4104
XL	PF4105	IPF4105



Unique from our tweed ranges, the Traditional Tweed Bed in Steel Grey is made using a soft but durable brushed polyester fabric combined with a tweed fabric made bespoke for Earthbound.





Traditional Tweed Bed Steel Grey

Size	Bed	Inner only
S	PF13102	IPF13102
M	PF13103	IPF13103
L	PF13104	IPF13104
XL	PF13105	IPF13105



CLASSIC ROUND BEDS

The Classic range of beds stand out from the market for their distinct design. With the bed walls produced from premium bonded thermal fibre, this results in a very comfortable but strong and rigid construction to prevent the walls from collapsing and protecting your pet from draft.





The inner cushions are generously filled with the same hollowfibre you will find in the vast majority of cushions on the market for human use ensuring your pet benefits from the same comfort you enjoy through the night.







Traditional Tweed Bed Green

Size	Bed	Inner only
S	PF0102	IPF0102
M	PF0103	IPF0103
L	PF0104	IPF0104
XL	PF0105	IPF0105



Traditional Tweed Bed Beige

Size	Bed	Inner only
S	PF5302	IPF5302
M	PF5303	IPF5303
L	PF5304	IPF5304
XL	PF5305	IPF5305





Traditional Tweed Bed Orange Check

Size	Bed	Inner only
S	PF8802	IPF8802
M	PF8803	IPF8803
L	PF8804	IPF8804
XL	PF8805	IPF8805





Traditional Tweed Bed Grey Check

Size	Bed	Inner only
S	PF8902	IPF8902
M	PF8903	IPF8903
L	PF8904	IPF8904
XL	PF8905	IPF8905





Traditional Tweed Bed Navy

Size	Bed	Inner only
S	PF0302	IPF0302
M	PF0303	IPF0303
L	PF0304	IPF0304
XL	PF0305	IPF0305





Traditional Tweed Bed Brown

Size	Bed	Inner only
S	PF0202	IPF0202
M	PF0203	IPF0203
L	PF0204	IPF0204
XL	PF0205	IPFO2O5



PF12204 IPF12204

PF12205 | IPF12205

L

XL

The Classic Weaved range of beds is produced from a woven upholstery grade polyester fabric making the beds hard-wearing whilst still maintaining comfort. With a homely look the bed features a removable and reversable inner cushion comfortable to please any pet.



The Classic Eden range of beds has a linen look finish which is produced from a strong durable polyester fabric with a removable and reversable inner cushion. With the range consisting of neutral colours, the beds would complement most home decors.

PF15804 IPF15804

PF15805 | IPF15805

L



The Classic Camden range of beds is produced from a tightly woven polyester upholstery grade fabric making the beds very hard-wearing and durable. With a homely look the bed features a removable and reversable inner cushion comfortable to please any pet.



Classic Camden Bed Grey

Size	Bed	Inner only
S	PF11002	IPF11002
M	PF11003	IPF11003
L	PF11004	IPF11004
XL	PF11005	IPF11005



Classic Camden Bed Teal

Size	Bed	Inner only
S	PF11102	IPF11102
M	PF11103	IPF11103
L	PF11104	IPF11104
XL	PF11105	IPF11105





Classic Camden Bed Apricot

Size	Bed	Inner only
S	PF14602	IPF14602
M	PF14603	IPF14603
L	PF14604	IPF14604
XL	PF14605	IPF14605



The Classic Sherpa Bone range of beds is made from a warm soft and cosy sherpa fabric giving it a stylish look making the beds a perfect choice for the winter.





Size	Bed	Inner only
S	PF2302	IPF2302
M	PF2303	IPF2303
L	PF2304	IPF2304
XL	PF2305	IPF2305





Classic Sherpa Bone Bed Beige

Size	Bed	Inner only
S	PF2402	IPF2402
M	PF2403	IPF2403
L	PF2404	IPF2404
XL	PF2405	IPF2405



The Classic Poly Bone Bed has a stylish look with a polyester base. The outside and inside fabric is a strong durable polyester. The inner cushion is strong durable polyester on both sides and is removable. The bed is machine washable at 30 degrees.



Classic Poly Bone Bed Grey

Size	Bed	Inner only
S	PF12102	IPF12102
M	PF12103	IPF12103
L	PF12104	IPF12104
XL	PF12105	IPF12105



The Classic Marlow range of beds is made from a durable polyester woven upholstery grade fabric. The fabric is made up of various dyed yarns to give the material a unique melange effect. With a removable and reversable inner cushion, the bed can also be machine washed at 30 degrees.





Classic Marlow Bed Turquoise

Size	Bed	Inner only
S	PF16002	IPF16002
M	PF16003	IPF16003
L	PF16004	IPF16004
XL	PF16005	IPF16005



Classic Marlow Bed Ice Blue

Size	Bed	Inner only
S	PF16302	IPF16302
M	PF16303	IPF16303
L	PF16304	IPF16304
XL	PF16305	IPF16305





Classic Marlow Bed Moss Green

Size	Bed	Inner only
S	PF16402	IPF16402
M	PF16403	IPF16403
L	PF16404	IPF16404
XL	PF16405	IPF16405



The Classic Morland range of beds come in a range of elegant colours, a robust fabric with a distinct unique finish, this range of beds would complement most home décors. With a removable and reversable inner cushion, this bed can also be machine washed at 30 degrees.





Size	Bed	Inner only
S	PF13702	IPF13702
M	PF13703	IPF13703
L	PF13704	IPF13704
XL	PF13705	IPF13705





Classic	Morl	and l	Rod 1	Rraton	R1110

Size	Bed	Inner only
S	PF13802	IPF13802
M	PF13803	IPF13803
L	PF13804	IPF13804
XL	PF13805	IPF13805





Classic Morland Bed Iron Grey

Size	Bed	Inner only
S	PF15402	IPF15402
M	PF15403	IPF15403
L	PF15404	IPF15404
XL	PF15405	IPF15405





Classic Morland Bed Pink

Size	Bed	Inner only
S	PF12802	IPF12802
M	PF12803	IPF12803
L	PF12804	IPF12804



The Classic Stag & Dachshund range of beds come in two specific designs. The printed fabric is constructed from a polycotton fabric combined with a brushed polyester fabric with a melange effect on the exterior. With a removable and reversable inner cushion the bed can also be machine washed at 30 degrees.





Size	Bed	Inner only
S	PF11202	IPF11202
M	PF112O3	IPF112O3
L	PF11204	IPF11204





Classic Brushed Stag Bed Grey

Size	Bed	Inner only
S	PF11302	IPF11302
M	PF11303	IPF11303
L	PF11304	IPF11304





Classic Brushed Dachshund Bed Red

Size	Bed	Inner only
S	PF15002	IPF15002
M	PF15003	IPF15003
L	PF15004	IPF15004





Classic Brushed Dachshund Bed Grey

Size	Bed	Inner only
S	PF15102	IPF15102
M	PF15103	IPF15103
L	PF15104	IPF15104



The Classic Waterproof range of beds is made from a premium heavy duty PVC fabric with a removable inner cushion made using a cosy sherpa fabric on one side and the durable PVC fabric on the opposite side. The base is also made from the durable PVC fabric whilst still being machine







Classic Waterproof Bed Grey

Size	Bed	Inner only
S	PF11902	IPF11902
M	PF11903	IPF11903
L	PF11904	IPF11904
XL	PF11905	IPF11905



(30°)



Classic Waterproof Bed Brown

Size	Bed	Inner only
S	PF2702	IPF2702
M	PF2703	IPF2703
L	PF2704	IPF2704
XL	PF2705	IPF2705



130°

Classic Waterproof Bed Green

Size	Bed	Inner only
S	PF2602	IPF2602
M	PF2603	IPF2603
L	PF2604	IPF2604
XL	PF2605	IPF2605







Size	Bed	Inner only
S	PF3002	IPF3002
M	PF3003	IPF3003
L	PF3004	IPF3004
XL	PF3005	IPF3005





Classic Waterproof Bed Black

Size	Bed	Inner only
S	PF2902	IPF2902
M	PF2903	IPF2903
L	PF2904	IPF2904
XL	PF2905	IPF2905



CUSHIONS

Our deep filled cushions are the perfect choice for pets who love to stretch out whilst lying down. They are filled with the same hollowfibre that is used in most cushions for human use ensuring your pet benefits from the same comfort you enjoy through the night.



Our cushions use an innovative 3-Channel system where the cushions are filled in three separate compartments. This prevents the hollowfibre inside from moving around in the inner cushion while maintaining an even structure throughout when sleeping on the cushion and after washing.

The Flat Cushion Poly Bone Bed has a stylish and simplistic look. Produced using a combination of brushed polyester upholstery grade fabrics with a melange effect, it is a great hard-wearing option. The bed also features a durable zip for a removable design.

Measurements can vary slightly

Size	Length	Width	Height
S	75cm	56 cm	17 cm
M	87 cm	64 cm	17 cm
L	101 cm	72 cm	18 cm
XL	114 cm	78 cm	19 cm



Flat Cushion Poly Bone Grey

Size	Bed	Cover only
S	SFC8602	CSFC8602
M	SFC8603	CSFC8603
L	SFC8604	CSFC8604
XL	SFC8605	CSFC8605



(30°)

With Earthbound being one of the first to introduce a tweed range of fabrics to the pet industry more than a decade ago, it is now become a signature look associated with the Earthbound brand.





The Flat Cushion Tweed range of beds is produced from tweed manufactured by carefully choosing multiple-coloured yarns to achieve a dynamic pattern and colour distinct to Earthbound. This results in an extremely warm and hard-wearing fabric alongside featuring brass imitation heavy duty press studs to provide the unique look of beds Earthbound has become known for.





Flat Cushion Tweed Steel Grey

Size	Bed	Cover only
S	SFC9302	CSFC9302
M	SFC9303	CSFC9303
L	SFC9304	CSFC9304
XL	SFC9305	CSFC9305



Flat Cushion Tweed Green

Size	Bed	Cover only
S	SFC0102	CSFC0102
M	SFC0103	CSFC0103
L	SFC0104	CSFC0104
XL	SFC0105	CSFC0105









Flat Cushion Tweed Orange Check

Size	Bed	Cover only
S	SFC5302	CSFC5302
M	SFC5303	CSFC5303
L	SFC5304	CSFC5304
XL	SFC5305	CSFC5305



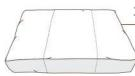
(30°)

Flat Cushion Tweed Grey Check

Size	Bed	Cover only
S	SFC5402	CSFC5402
M	SFC5403	CSFC5403
L	SFC5404	CSFC5404
XL	SFC5405	CSFC5405



30%



3-CHANNEL TECHNOLOGY

Three separate channels prevent the cushion lumping to one side for heavier dogs (excluding X-Small).



REMOVABLE CUSHION COVER

The cover fabric to the bed is easily removable with an opening on one side.





Flat Cushion Tweed Navy

Size	Bed	Cover only
S	SFC0302	CSFC0302
M	SFC0303	CSFC0303
L	SFC0304	CSFC0304
XL	SFC0305	CSFC0305





Flat Cushion Tweed Beige

Size	Bed	Cover only
S	SFC2702	CSFC2702
M	SFC2703	CSFC2703
L	SFC2704	CSFC2704
XL	SFC2705	CSFC2705







Flat Cushion Tweed Brown

Si	ize	Bed	Cover only
	S	SFC0202	CSFC0202
1	VI	SFC0203	CSFC0203
	L	SFC0204	CSFC0204
X	ΊL	SFC0205	CSFC0205





The Flat Cushion Camden range of beds is produced from a tightly woven polyester upholstery grade fabric making the beds very hard-wearing and durable, comfortable to please any pet. With a homely look the bed features a removable cover design for ease of washing and heavy-duty press studs.







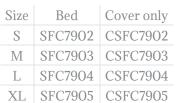
Flat Cushion Camden Grey

Size	Bed	Cover only
S	SFC7802	CSFC7802
M	SFC7803	CSFC7803
L	SFC7804	CSFC7804
XL	SFC7805	CSFC7805





Flat Cushion Camden Teal









Flat Cushion Camden Apricot

Size	Bed	Cover only
S	SFC11102	CSFC11102
M	SFC11103	CSFC11103
L	SFC11104	CSFC11104
XL	SFC11105	CSFC11105





The Flat Cushion Marlow range of beds is made from a durable polyester woven upholstery grade fabric. The fabric is made up of various dyed yarns to give the material a unique melange effect. This bed features heavy-duty press studs and a removable cover design for ease of washing.





Flat Cushion Marlow Turquoise

Size	Bed	Cover only
S	SFC12702	CSFC12702
M	SFC12703	CSFC12703
L	SFC12704	CSFC12704
XL	SFC12705	CSFC12705





Flat Cushion Marlow Ice Blue

Size	Bed	Cover only
S	SFC12802	CSFC12802
M	SFC12803	CSFC12803
L	SFC12804	CSFC12804
XL	SFC12805	CSFC12805







Flat Cushion Marlow Moss Green

Size	Bed	Cover only
S	SFC12902	CSFC12902
M	SFC12903	CSFC12903
L	SFC12904	CSFC12904
XL	SFC12905	CSFC12905





The Morland range of flat beds come in a range of elegant colours featuring heavy duty press studs. A robust fabric with a distinct unique finish, these range of beds would complement most home décors.







Flat Cushion Morland Dark Green

Size	Bed	Cover only
S	SFC10002	CSFC10002
M	SFC10003	CSFC10003
L	SFC10004	CSFC10004
XL	SFC10005	CSFC10005



-

Flat Cushion Morland Breton Blue

Size	Bed	Cover only
S	SFC10102	CSFC10102
M	SFC10103	CSFC10103
L	SFC10104	CSFC10104
XL	SFC10105	CSFC10105







Flat Cushion Morland Iron Grey

Size	Bed	Cover only
S	SFC11602	CSFC11602
M	SFC11603	CSFC11603
L	SFC11604	CSFC11604
XL	SFC11605	CSFC11605





The Flat Cushion Waterproof range of beds is made from a premium heavy duty PVC fabric with a removable cover design sealed by durable velcro. The base is also made from the durable PVC fabric whilst still being machine washable at 30 degrees.









Flat Cushion Waterproof Grey

Size	Bed	Cover only
S	SFC8502	CSFC8502
M	SFC8503	CSFC8503
L	SFC8504	CSFC8504
XI.	SFC8505	CSFC8505

Flat Cushion Waterproof Brown

Size	Bed	Cover only
S	SFC2202	CSFC2202
M	SFC2203	CSFC2203
L	SFC2204	CSFC2204
VI	SEC2205	CSEC2205





Size	Bed	Cover only
S	SFC2402	CSFC2402
M	SFC2403	CSFC2403
T	SEC2404	CSEC2404







Flat Cushion Waterproof Navy

		1
Size	Bed	Cover only
S	SFC2002	CSFC2002
M	SFC2003	CSFC2003
L	SFC2004	CSFC2004
XL	SFC2005	CSFC2005



Flat Cushion Waterproof Green

Size	Bed	Cover only
S	SFC2102	CSFC2102
M	SFC2103	CSFC2103
L	SFC2104	CSFC2104
XL	SFC2105	CSFC2105



The Flat Cushion Weaved range of beds is produced from a woven upholstery grade polyester fabric making the beds hard-wearing whilst still maintaining comfort. With a homely look the bed features a removable cover design for easy washing and heavy-duty press studs.







Flat Cushion Weaved Charcoal

Size	Bed	Cover only
S	SFC8302	CSFC8302
M	SFC8303	CSFC8303
L	SFC8304	CSFC8304
XL	SFC8305	CSFC8305



Flat Cushion Weaved Red

Size	Bed	Cover only
S	SFC9402	CSFC9402
M	SFC9403	CSFC9403
L	SFC9404	CSFC9404
XL	SFC9405	CSFC9405





The Flat Cushion Eden range of beds has a linen look finish which is produced from a strong durable polyester fabric featuring heavy duty press studs. With the range consisting of neutral colours, the beds would complement most home decors.









Flat Cushion Eden Mulberry

Size	Bed	Cover only
S	SFC11402	CSFC11402
M	SFC11403	CSFC11403
L	SFC11404	CSFC11404
XL	SFC11405	CSFC11405





Flat Cushion Eden Laurel Green

Size	Bed	Cover only
S	SFC11502	CSFC11502
M	SFC11503	CSFC11503
L	SFC11504	CSFC11504
XL	SFC11505	CSFC11505





The Box stag Cushion is produced from a polycotton fabric combined with a brushed polyester fabric construction for the sides. With a removable cushion design, the cover can be conveniently removed for easy washing.



Measurements can vary slightly				
	Size	Length	Width	Height
	S	76 cm	56 cm	10 cm
	M	88 cm	63 cm	10 cm
	L	100 cm	70 cm	10 cm
	XL	110 cm	75 cm	10 cm





Box Cushion Brushed Stag Red

Size	Bed	Cover only
S	SFC8002	CSFC8002
M	SFC8003	CSFC8003
L	SFC8004	CSFC8004



Box Cushion Brushed Stag Grey

Size	Bed	Cover only
S	SFC8102	CSFC8102
M	SFC8103	CSFC8103
L	SFC8104	CSFC8104





The Box Faux Leather cushion is produced using artificial leathers made of PU from an environmentally friendly manufacturing process. The bed features 8 ventilation holes to allow the flow of air in and out of the bed resulting in a memory foam effect.











Size	Bed	Cover only	
S	SFC12202	CSFC12202	
M SFC12203 L SFC12204		203 CSFC12203	
		CSFC12204	
XL	SFC12205	CSFC12205	



Box Cushion Faux Leather Ash Brown

Size Bed		Cover only
S	SFC12302	CSFC12302
M	SFC12303	CSFC12303
L	SFC12304	CSFC12304
XL	SFC12305	CSFC12305



RECTANGULAR BEDS

The Rectangular Removable range of beds feature a completely removable design providing the ultimate convenience whereby the walls and the inner cushion can be removed using a concealed zip leaving just the skin of the bed which can be machine washed at 30 degrees.

The Rectangular Removeable Weaved range of beds is produced from a woven upholstery grade polyester fabric making the beds hard-wearing whilst still maintaining comfort.



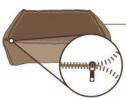
Measurements can vary slightly				
	Size	Length	Width	Height
	S	63 cm	48 cm	22 cm
	M	76 cm	62 cm	23 cm
	L	92 cm	75 cm	29 cm

			0 2
Size	Length	Width	Height
S	63 cm	48 cm	22 cm
M	76 cm	62 cm	23 cm
L	92 cm	75 cm	29 cm
XL	108 cm	85 cm	29 cm



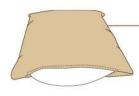
Rectangular Removable Weaved Bed Charcoal

Size	Bed
S	SF5102
M	SF5103
L	SF5104
XL	SF5105



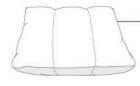
BASE OF BED

The cover fabric to the bed is easily removable with the use of a zip around the base.



REMOVABLE CUSHION COVER

The central cushion within the bed has a removable cover with the use of a zip



3-CHANNEL TECHNOLOGY

Three separate channels prevent the cushion lumping to one side for heavier dogs (excluding small).

The Rectangular Eden Bed is made from a strong durable linen look fabric available in two neutral colours perfect for most home décors.



Rectangular Removable Eden Bed Laurel Green

Size	Bed
S	SF5902
M	SF5903
L	SF5904
XL	SF5905



Rectangular Removable Eden Bed Mulberry

Size	Bed
S	SF6302
M	SF6303
L	SF6304
XL	SF6305

The Rectangular Removable Waterproof range of beds is made from premium heavy duty PVC fabric. The inner cushion is removable and reversible with one side made from heavy duty PVC and one side soft and cosy Sherpa with a nylon lining to prevent any spillages filtering through to the filler.











30°

Rectangular Removable Waterproof Bed Black

Rectangular Removable Waterproof Bed Brown

Size	Bed
S	SF2702
M	SF2703
L	SF2704
XL	SF2705



Size Bed S SF2502 Μ SF2503 L SF2504 XL SF2505



Rectangular Removable Waterproof Bed Grey



8	(30°)

Size Bed SF4802 S Μ SF4803 SF4804 L XL SF4805



(30°)

Rectangular Removable Waterproof Bed Green

Size	Bed
S	SF2302
M	SF2303
L	SF2304
XL	SF2305

Rectangular Removable Waterproof Bed Navy

Size	Bed	
S	SF2402	
M	SF2403	
L	SF2404	
XL	SF2405	

The Rectangular Removeable Morland range of beds come in a range of elegant colours, a robust fabric with a distinct unique finish, these range of beds would complement any home décor.





30°

Rectangular Removable Morland Bed Breton Blue

 Size
 Bed

 S
 SF5402

 M
 SF5403

 L
 SF5404

 XL
 SF5405

Rectangular Removable Morland Bed Dark Green

Size	Bed	
S	SF5302	
M	SF5303	
L	SF5304	
XL	SF5305	



Rectangular Removable Morland Bed Iron Grey

Size	Bed
S	SF6002
M	SF6003
L	SF6004
XL	SF6005

The Rectangular Removable Camden range of beds is produced from a tightly woven polyester upholstery grade fabric making the beds very hard-wearing and durable, comfortable to please any pet. With a homely look the bed features a removable cover design for ease of washing.





Rectangular Removable Camden Bed Grey

Size	Bed	
S	SF4402	
M	SF4403	
L	SF4404	
XL	SF4405	



Our Oval Bed range ensures any pet that sleeps within a plastic bed can also benefit from the comforts of an Earthbound oval bed. Our sizes are designed to fit most plastic beds within the UK market. The cushions are filled with the same hollowfibre that is used in many cushions on the market for human use ensuring your pet benefits from the same comfort you enjoy through the night.








REMOVABLE CUSHION COVER

The cover fabric to the bed is easily removable with the use of a zip.



3-CHANNEL TECHNOLOGY

Three separate channels prevent the cushion lumping to one side for heavier dogs.



Measurements can vary slightly

Size	Length	Width	Height
S	65 cm	45 cm	14 cm
M	74 cm	50 cm	15 cm
L	80 cm	57 cm	19 cm
XL	90 cm	65 cm	21 cm
XXL	100 cm	70 cm	22 cm



Oval Bone Waterproof Brown

Size	Bed	Cover only
S	SF1802	CSF1802
M	SF1803	CSF1803
L	SF1804	CSF1804
XL	SF1805	CSF1805
XXL	SF1806	CSF1806





Oval Bone Waterproof Grey

Size	Bed	Cover only
S	SF4602	CSF4602
M	SF4603	CSF4603
L	SF4604	CSF4604
XL	SF4605	CSF4605
XXL	SF4606	CSF4606



MEMORY FOAM BEDS

Our Memory Foam Camden Bed is a perfect orthopaedic option to provide optimal therapeutic support for a good night's sleep. Made from a strong durable polyester fabric with a removable cover, the inner memory foam padding is supported by an additional 2 inches of foam giving a maximum of 3 inches of depth.





Measurements can vary slightly

Size	Length	Width	Height
M	75 cm	50 cm	7 cm
L	100 cm	68 cm	8 cm

Memory Foam Cushion Bed Camden Grey

Size	Bed
M	MF0203
L	MF0204



The Squeaky Bone Toys is made to compliment some of our existing collections. Made from our existing fabrics and filled with hollowfibre, the toy also includes a squeaker inside to keep your pet entertained.



TWEED



Squeaky Bone Toy Tweed Green



Squeaky Bone Toy Tweed Navy



Squeaky Bone Toy Tweed Brown



Squeaky Bone Toy Tweed Beige TY16

TY15

Squeaky Bone Toy Stag Red

TY21



Squeaky Bone Toy Stag Grey

TY27

TERRIER TUNNELS

Designed like a sleeping bag for your pet to snuggle into, the terrier tunnels are made in a quilted suede fabric backed with fleece and a thermal bonded centre for added warmth and comfort. The arch contains a foam interior to provide a rigid opening to assist your pet to snuggle inside.

Measurements can vary slightly			
Size	Length	Width	Height
Μ	74 cm	59 cm	15 cm



Terrier Tunnel Arched Brown

Size	Bed
M	TT0603





Terrier Tunnel Arched Red

Size	Bed
M	TT0803





Terrier Tunnel Arched Green

Size	Bed
M	TT0503





Terrier Tunnel Arched Purple

Size	Bed
Μ	TT0703



Our waterproof Crate Mat range is filled with a bonded thermal fibre padding suitable for multiple environments, made to fit most standard sizes cages on the market today.



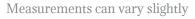
Primarily designed as a dog crate mat, they can also be used as a general pet cushion for use in and around the home as well as outside. They are often used in the boot of vehicles to ensure extra comfort for your pet whilst ensuring the cleanliness of your boot is protected.

Made from a premium heavy duty PVC fabric in a non-removeable design, the cage mat can be sponge cleaned with cold water and hung to dry at room temperature.



Crate Mat Waterproof Navy

Size	Mat
S	CA1202
M	CA1203
L	CA1204
XL	CA1205
XXL	CA1206



Size	Length	Width	Height
S	62 cm	47 cm	8 cm
M	77 cm	54 cm	8 cm
L	90 cm	62 cm	8 cm
XL	106 cm	70 cm	8 cm
XXL	120 cm	75 cm	8 cm



Crate Mat Waterproof Grey

Size	Mat
S	CA2802
M	CA2803
L	CA2804
XL	CA2805
XXL	CA2806



Crate Mat Waterproof Green

Size	Mat
S	CA1302
M	CA1303
L	CA1304
XL	CA1305
XXI.	CA1306



Crate Mat Waterproof Brown

Size	Mat
S	CA1402
M	CA1403
L	CA1404
XL	CA1405
XXL	CA1406



Crate Mat Waterproof Black

Size	Mat
S	CA1602
M	CA1603
L	CA1604
XL	CA1605
XXL	CA1606

The Removable Cover Waterproof and Sherpa Crate Mat features a premium heavy duty PVC fabric for one side and a soft cosy sherpa for the other. The sherpa is also lined with a nylon lining to prevent any spillages filtering through to the filler. The inner bonded thermal pad is removable via the use of a durable zip.

(30°)

30%

\30°/





307

30%

REMOVABLE CRATE MAT COVER The inner cushion is removable with a zip from one side.



DESIGN FABRIC (TOP) NYLON LINING FOR SPILLAGES PREMIUM FILLER FOR COMFORT BASE FABRIC (BOTTOM)



Crate Mat Removable Sherpa Waterproof Beige

vabie Snerpa wa		
Size	Mat	
S	CA2002	
M	CA2003	
L	CA2004	
XL	CA2005	

XXL CA2006



Crate Mat Removable Sherpa Waterproof Navy

Size	Mat
S	CA1702
M	CA1703
L	CA1704
XL	CA1705
XXL	CA1706



Crate Mat Removable Sherpa Waterproof Grey

Size	Mat
S	CA2902
M	CA2903
L	CA2904
XL	CA2905
XXL	CA2906



Crate Mat Removable Sherpa Waterproof Green

Size	Mat
S	CA1802
M	CA1803
L	CA1804
XL	CA1805
XXL	CA1806



Crate Mat Removable Sherpa Waterproof Brown

Size	Mat
S	CA1902
M	CA1903
L	CA1904
XL	CA1905
XXL	CA1906



Crate Mat Removable Sherpa Waterproof Black

Size	Mat
S	CA2102
M	CA2103
L	CA2104
XL	CA2105
XXL	CA2106



The Sherpa Pet Blanket has a nice, cosy, and warm feel. Made of one side fleece and one side soft cosy sherpa for comfort, they are a hugely popular part of the Earthbound range.

(30°)

Measurements can vary slightly

Size	Length	Width	Height
M	145 cm	83 cm	3 cm
L	145 cm	102 cm	3 cm
XL	145 cm	200 cm	3 cm



Sherpa Pet Blanket Black Watch

Size	Blanket
L	BL1104
XL	BL1105





Sherpa Pet Blanket Grey

Size	Blanket
M	BL2503
L	BL2504
XL	BL2505



Sherpa Pet Blanket Chocolate

Size	Blanket
M	BL0203
L	BL0204
XL	BL0205



Sherpa Pet Blanket Camel

Size	Blanket
M	BL2003
L	BL2004
XL	BL2005



Sherpa Pet Blanket Charcoal

Size	Blanket
M	BL1003
L	BL1004
XL	BL1005



Sherpa Pet Blanket Denim Blue

Size	Blanket
M	BL2103
L	BL2104
XL	BL2105



Sherpa Pet Blanket Rusted Red

Size	Blanket
M	BL0903
L	BL0904
XL	BL0905

The Stitched Fleece Blanket can be used for almost any occasion. Made with a warm comforting fleece and a stich finish along the edges, this blanket will keep you or your dog warm and protected wherever you decide to use it.

Measurements can vary slightly

		2	
Size	Length	Width	Height
M	75 cm	145 cm	1 cm
L	100 cm	145 cm	1 cm
XL	200 cm	145 cm	1 cm



Stitched Fleece Blanket Burgundy and Burgundy Thread
Size Blanket

M

BL2603

L BL2604 XL BL2605



Stitched Fleece Blanket Sky Blue and Navy Thread

Size	Blanket
M	BL2703
L	BL2704
XL	BL2705



30°

Stitched Fleece Blanket Camel and Brown Thread

Size	Blanket
M	BL2903
L	BL2904
XI.	BL2905



Stitched Fleece Blanket Charcoal and Silver Thread

Size	Blanket
M	BL3203
L	BL3204
XL	BL3205



Stitched Fleece Blanket Brown and Orange Thread

Size	Blanket
M	BL2803
L	BL2804
XL	BL2805



Stitched Fleece Blanket Navy and Orange Thread

	-
Size	Blanket
M	BL3003
L	BL3004
XL	BL3005



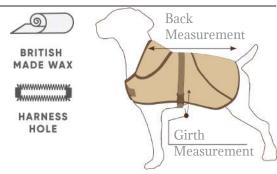
Stitched Fleece Blanket Light Green and Green Thread

Size	Blanket
M	BL3303
L	BL3304
XL	BL3305

DOG COATS

With great designs, our range of dog coats place a huge focus on quality, from the thread used to stitch together the seams through to the grade of the fabrics on the coat.

The Premium Wax Dog Coat is made from an antique wax cotton fabric lined with a thermal quilted poly-cotton on the inside. The authentically aged appearance gives the lived-in look treated to provide a degree of water resistance. The range also features metal eyelets and an antique brass finished buckle.



Premium Wax Dog Coat Navy

Size	Coat
10"	DC2110
12"	DC2112
14"	DC2114
16"	DC2116
18"	DC2118
20"	DC2120





	Size	Coat
	10"	DC1510
	12"	DC1512
	14"	DC1514
ı	16"	DC1516
	18"	DC1518
	20"	DC1520

Premium Wax Dog Coat Red





Size	Coat
10"	DC0710
12"	DC0712
14"	DC0714
16"	DC0716
18"	DC0718
20"	DC0720





Premium Wax Dog Coat Beige





Premium Wax Dog Coat Green	1
----------------------------	---

Coat
DC0610
DC0612
DC0614
DC0616
DC0618
DC0620

The Tweed Sherpa Dog Coat is produced from tweed manufactured by carefully choosing multiple-coloured yarns to achieve a dynamic pattern and colour distinct to Earthbound. This results in an extremely warm and hard-wearing fabric with the interior of the dog coat lined with a soft cosy Sherpa fabric.









Tweed	Sherpa	Dog	Coat	Beige

_	_
Size	Coat
10"	DC0910
12"	DC0912
14"	DC0914
16"	DC0916
18"	DC0918
20"	DC0920





Tweed Sherpa Dog Coat Navy

Size	Coat
10"	DC2010
12"	DC2012
14"	DC2014
16"	DC2016
18"	DC2018
20"	DC2020





Tweed Sherpa Dog Coat Green

Size	Coat
10"	DC0310
12"	DC0312
14"	DC0314
16"	DC0316
18"	DC0318
20"	DC0320





Tweed Sherpa Dog Coat Brown

Size	Coat
10"	DC1710
12"	DC1712
14"	DC1714
16"	DC1716
18"	DC1718
20"	DC1720





Tweed Sherpa Dog Coat Orange Check

Size	Coat
10"	DC1810
12"	DC1812
14"	DC1814
16"	DC1816
18"	DC1818
20"	DC1820

The Dachshund Tweed Dog Coat is produced from tweed manufactured by carefully choosing multiple-coloured yarns to achieve a dynamic pattern and colour distinct to Earthbound. This results in an extremely warm and hard-wearing fabric with the interior of the dog coat lined with a soft cosy sherpa fabric. The coat uses adjustable velcro straps around the neck and under the belly to ensure snug fit.











Size	Coat
11"	DC3311
13"	DC3313
15"	DC3315
17"	DC3317





Dachshund Tweed Dog Coat Beige

Size	Coat
11"	DC3411
13"	DC3413
15"	DC3415
17"	DC3417





Dachshund Tweed Dog Coat Navy

Coat
DC4011
DC4013
DC4015
DC4017

The Dachshund Wax Dog Coat is made from an antique wax cotton fabric lined with a thermal quilted poly-cotton on the inside. The authentically aged appearance gives the lived-in look treated to provide a degree of water resistance. The coat uses adjustable Velcro straps around the neck and under the belly to ensure a snug fit.





HARNESS HOLE

BRITISH MADE WAX





Dachshund Wax Dog Coat Green

Size	Coat
11"	DC3711
13"	DC3713
15"	DC3715
17"	DC3717





Dachshund Wax Dog Coat Navy

Size	Coat
11"	DC3811
13"	DC3813
15"	DC3815
17"	DC3817





Dachshund Wax Dog Coat Red

Size	Coat
11"	DC4311
13"	DC4313
15"	DC4315
17"	DC4317





Dachshund Wax Dog Coat Brown

Size	Coat
11"	DC3911
13"	DC3913
15"	DC3915
17"	DC3917

BANDANAS

Our bandanas are designed to be used with most collars on the market today. Featuring a feed-though design, the collar can be fed through the bandana for a secure fit.





Bandana Tweed Beige

Size	Bandana
S	BA0902
M	BA0903
L	BA0904
ΧI	BA0005



Bandana Tweed Grey Check

Size	Bandana
S	BA0802
M	BA0803
L	BA0804
XL	BA0805



Bandana Tweed Green

Size	Bandana
S	BA1202
M	BA1203
L	BA1204
XI.	RA1205



Bandana Tweed Orange Check

Size	Bandana
S	BA1302
M	BA1303
L	BA1304
XL	BA1305



Bandana Tweed Navy

Size	Bandana
S	BA1002
M	BA1003
L	BA1004
XI.	BA1005



Bandana Tweed Brown

Size	Bandana
S	BA1102
M	BA1103
L	BA1104
XL	BA1105

The Cotton lead and collar are made from a strong ribbed cotton fabric that is soft to touch with matching leather finishing.





Cotton Collar Green	Code
S: 31-37cm x 2.5cm	CO3502
M: 36-42cm x 2.5cm	CO3503
L: 41-47cm x 2.5cm	CO3504
XL: 46-52cm x 2.5cm	CO3505





Cotton Collar Black	Code
S: 31-37cm x 2.5cm	CO3702
M: 36-42cm x 2.5cm	CO3703
L: 41-47cm x 2.5cm	CO3704
XL: 46-52cm x 2.5cm	CO3705



The Cotton Training Lead is made from a strong, durable, cotton ribbed construction. The lead is 2.4 metres in length with a variety of uses due to having double trigger hooks. It can be used as a standard every day lead, long lead or a short lead for heelwork or obedience training. The lead can also be worn over the shoulder to enable hands free walking.



Cotton Training Lead Green	Code
L: 240cm x 2.5cm	LE3510

Cotton Training Lead Black Code
L: 240cm x 2.5cm LE3710

The Ox Tweed Leather lead and collar are made from thick, strong and durable cow hide that is soft to touch and comforting for your pet at the same time. They are finished with a tweed fabric as an added feature. This range is designed with larger and stronger dogs in mind keeping them safe with a sophisticated look.







Ox Tweed Leather Collar Green	Code
M: 38-48cm x 3.5cm	CO6703
L: 49-59cm x 4cm	CO6704
XL: 59-69cm x 4.5cm	CO6705



Ox Tweed Leather Lead Green Code
M: 100cm x 2cm LE6703



Ox Tweed Leather Collar Beige	Code
M: 38-48cm x 3.5cm	CO6803
L: 49-59cm x 4cm	CO6804
XL: 59-69cm x 4.5cm	CO6805



Ox Tweed Leather Lead Beige	Code
M: 100cm x 2cm	LE6803

The Ox Leather lead and collar are made from thick, strong and durable cow hide that is soft to touch and comforting for your pet at the same time. This range is designed with larger and stronger dogs in mind keeping them safe with a sophisticated look.





Ox Leather Collar Brown	Code
M: 38-48cm x 3.5cm	CO6503
L: 49-59cm x 4cm	CO6504
XL: 59-69cm x 4.5cm	CO6505



Ox Leather Lead Brown	Code
M: 100cm x 2.2cm	LE6503



Ox Leather Collar Green	Code
M: 38-48cm x 3.5cm	CO6403
L: 49-59cm x 4cm	CO6404
XL: 59-69cm x 4.5cm	CO6405



Ox Leather Lead Green	Code
M: 100cm x 2.2cm	LE6403



Ox Leather Collar Black	Code
M: 38-48cm x 3.5cm	CO6603
L: 49-59cm x 4cm	CO6604
XL: 59-69cm x 4.5cm	CO6605



Ox Leather Lead Black	Code
M: 100cm x 2.2cm	LE6603

LEADS & COLLARS

The Leather Whippet lead and collar are made from soft cushioned leather that is lined with soft suede leather. This range would be a welcome addition for many breeds even when it is designed for Whippets, Greyhounds and Lurchers. The Tweed and Leather leads and collars come with a country tweed finish stitched into the leather.





Leather Whippet Collar Green	Code
S: 27-33cm x 4cm	CO1802
M: 33-39cm x 5cm	CO1803
L: 41-47cm x 6cm	CO1804



Leather Whippet	Cada
Collar Brown	Code
S: 27-33cm x 4cm	CO1902
M: 33-39cm x 5cm	CO1903
L: 41-47cm x 6cm	CO1904



Leather Whippet Lead Green	Code
M: 100cm x 2cm	LE1803



Leather Whippet Lead Brown Code
M: 100cm x 2cm LE1903



Leather Whippet Collar Black	Code
S: 27-33cm x 4cm	CO2002
M: 33-39cm x 5cm	CO2003
L: 41-47cm x 6cm	CO2004



Leather Whippet	Code
Collar Grey	
S: 27-33cm x 4cm	CO10302
M: 33-39cm x 5cm	CO10303
L: 41-47cm x 6cm	CO10304



ner Whippet Lead Black	Code
M: 100cm x 2cm	LE2003



Leather Whippet Lead Grey Code
M: 100cm x 2cm LE10303

The Camden lead and collar range compliment our existing range of Camden beds in teal and grey. Made from strong durable fabrics, they can also be wiped down with a damp cloth to maintain their chic look.



Camden Collar Grey	Code
S: 25-35cm x 2cm	CO9702
M: 35-45cm x 2cm	CO9703
L: 40-50cm x 2.5cm	CO9704
XL: 50-60cm x 2.5cm	CO9705



Camden Collar Teal	Code
S: 25-35cm x 2cm	CO9802
M: 35-45cm x 2cm	CO9803
L: 40-50cm x 2.5cm	CO9804
XL: 50-60cm x 2.5cm	CO9805



Camden Lead Grey	Code
M: 100cm x 20mm	LE9703
L: 100cm x 25mm	LE9704



Camden Lead Teal	Code
M: 100cm x 20mm	LE9803
L: 100cm x 25mm	LE9804

The Rolled Tweed Collar is made to compliment our Tweed Collection. It is made with our tweed fabric and finished with a soft leather strap that compliments the tweed. The collars are provided with strong welded D rings and buckles.







Rolled Tweed Collar Green	Code
S: 31-36cm x 18mm	CO9002
M: 36-41cm x 18mm	CO9003
L: 41-47cm x 24mm	CO9004
XL: 46-52cm x 24mm	CO9005



Rolled Tweed Collar Beige	Collar
S: 31-36cm x 18mm	CO9102
M: 36-41cm x 18mm	CO9103
L: 41-47cm x 24mm	CO9104
XL: 46-52cm x 24mm	CO9105

LEADS & COLLARS

The Tweed lead and collar are made to compliment our tweed collection. The lead is made from our tweed fabric with extremely soft and long lasting suede leather on the inside of the handle. The collar is made from our tweed fabric with extremely soft and long lasting suede leather on the inside of the collar to ensure maximum comfort for your dog.





Tweed Collar Green	Code
S: 25-35cm x 2cm	CO0102
M: 35-45cm x 2cm	CO0103
L: 40-50cm x 2.5cm	CO0104
XL: 50-60cm x 2.5cm	CO0105



Tweed Collar Beige	Code
S: 25-35cm x 2cm	CO0302
M: 35-45cm x 2cm	CO0303
L: 40-50cm x 2.5cm	CO0304
XL: 50-60cm x 2.5cm	CO0305



Tweed Lead Green	Code
M: 100cm x 2cm	LE0103
L: 100cm x 2.5cm	LE0104



Tweed Lead Beige	Code
M: 100cm x 2cm	LE0303
L: 100cm x 2.5cm	LE0304



Tweed Collar Brown	Code
S: 25-35cm x 2cm	CO6902
M: 35-45cm x 2cm	CO6903
L: 40-50cm x 2.5cm	CO6904
XL: 50-60cm x 2.5cm	CO6905



Tweed Collar Navy	Code
S: 25-35cm x 2cm	CO7002
M: 35-45cm x 2cm	CO7003
L: 40-50cm x 2.5cm	CO7004
XL: 50-60cm x 2.5cm	CO7005



Tweed Lead Brown	Code
M: 100cm x 2cm	LE6903
L: 100cm x 2.5cm	LE6904



Tweed Lead Navy	Code
M: 100cm x 2cm	LE7003
L: 100cm x 2.5cm	LE7004



Tweed Collar Grey Check	Code
S: 25-35cm x 2cm	CO8302
M: 35-45cm x 2cm	CO8303
L: 40-50cm x 2.5cm	CO8304
XL: 50-60cm x 2.5cm	CO8305



Tweed Collar Orange Check	Code
S: 25-35cm x 2cm	CO8202
M: 35-45cm x 2cm	CO8203
L: 40-50cm x 2.5cm	CO8204
XL: 50-60cm x 2.5cm	CO8205



Tweed Lead Grey Check	Code
M: 100cm x 2cm	LE8303
L: 100cm x 2.5cm	LE8304



Tweed Lead Orange Check	Code
M: 100cm x 2cm	LE8203
L: 100cm x 2.5cm	LE8204

The Soft Country Leather Training Lead is produced from strong cow leather that is amazingly soft. The lead is 2.4 metres in length with a variety of uses due to having double trigger hooks. It can be used as a standard every day lead, long lead or a short lead for heelwork or obedience training. The lead can also be worn over the shoulder to enable hands free walking.





Soft Country Leather Training Lead Black	Code
L: 240cm x 1.8cm	LE3110



Soft Country Leather Training Lead Brown	Code
L: 240cm x 1.8cm	LE3010

LEADS & COLLARS

The Soft Country Leather lead and collar are produced from strong cow leather that is amazingly soft. They are made from double glued and oiled leather that is riveted and provided with strong welded D rings, buckles and





Soft Country Leather Collar Brown	Code
S: 19-27cm x 1.2cm	CO3002
M: 27-35cm x 1.6cm	CO3003
L: 37-45cm x 1.8cm	CO3004
XL: 45-55cm x 2.2cm	CO3005



Soft Country Leather Lead Brown	Code
M: 120cm x 1.2cm	LE3003
L: 120cm x 1.6cm	LE3004



Soft Country Leather Collar Black	Code
S: 19-27cm x 1.2cm	CO3102
M: 27-35cm x 1.6cm	CO3103
L: 37-45cm x 1.8cm	CO3104
XL: 45-55cm x 2.2cm	CO3105



Soft Country Leather Lead Black	Code
M: 120cm x 1.2cm	LE3103
L: 120cm x 1.6cm	LE3104



Soft Country Leather Collar Tan	Code
S: 19-27cm x 1.2cm	CO7202
M: 27-35cm x 1.6cm	CO7203
L: 37-45cm x 1.8cm	CO7204
XL: 45-55cm x 2.2cm	CO7205



Soft Country Leather Lead Tan	Code
M: 120cm x 1.2cm	LE7203
L: 120cm x 1.6cm	LE7204



Soft Country Leather Collar Red	Code
S: 19-27cm x 1.2cm	CO7302
M: 27-35cm x 1.6cm	CO7303
L: 37-45cm x 1.8cm	CO7304
XL: 45-55cm x 2.2cm	CO7305



Soft Country Leather Lead Red	Code
M: 120cm x 1.2cm	LE7303
L: 120cm x 1.6cm	LE7304



Soft Country Leather Collar Green	Code
S: 19-27cm x 1.2cm	CO2902
M: 27-35cm x 1.6cm	CO2903
L: 37-45cm x 1.8cm	CO2904
XL: 45-55cm x 2.2cm	CO2905



Soft Country Leather Collar Grey	Code
S: 19-27cm x 1.2cm	CO10202
M: 27-35cm x 1.6cm	CO10203
L: 37-45cm x 1.8cm	CO10204
XL: 45-55cm x 2.2cm	CO10205



Soft Country Leather Lead Green	Code
M: 120cm x 1.2cm	LE2903
L: 120cm x 1.6cm	LE2904



Soft Country Leather Lead Grey	Code
M: 120cm x 1.2cm	LE10203
L: 120cm x 1.6cm	LE10204



Soft Country Leather Collar Navy	Code
S: 19-27cm x 1.2cm	CO10402
M: 27-35cm x 1.6cm	CO10403
L: 37-45cm x 1.8cm	CO10404
XL: 45-55cm x 2.2cm	CO10405



Soft Country Leather Lead Navy	Code
M: 120cm x 1.2cm	LE10403
L: 120cm x 1.6cm	LE10404

The Braided Nylon Leather lead and collar are made using a soft to touch but very strong hand-braided nylon material that is stitched on to soft leather giving your dog a comfortable and classy feel.



Braided Nylon Leather Collar Green	Code
S: 31-37cm x 1.8cm	CO7802
M: 36cm-42cm x 2.5cm	CO7803
L: 41cm-47cm x 2.5cm	CO7804
XL: 46cm-52cm x 2.5cm	CO7805



Braided Nylon Leather Collar Brown	Code
S: 31-37cm x 1.8cm	CO7902
M: 36cm-42cm x 2.5cm	CO7903
L: 41cm-47cm x 2.5cm	CO7904
XL: 46cm-52cm x 2.5cm	CO7905



Braided Nylon Leather Lead Green	Code
L: 120cm x 2.5cm	LE7804



Braided Nylon Leather Lead Brown	Code
L: 120cm x 2.5cm	LE7904



Braided Nylon Leather Collar Black	Code
S: 31-37cm x 1.8cm	CO8002
$M: 36cm-42cm \times 2.5cm$	CO8003
L: 41cm-47cm x 2.5cm	CO8004
XL: 46 cm- 52 cm x 2.5 cm	CO8005



Braided Nylon Leather Collar Beige	Code
S: 31-37cm x 1.8cm	CO8102
M: 36cm-42cm x 2.5cm	CO8103
L: 41cm-47cm x 2.5cm	CO8104
XL: 46cm-52cm x 2.5cm	CO8105



Braided Nylon Leather Lead Black	Code
$L: 120cm \times 2.5cm$	LE8004



Braided Nylon Leather Lead Beige	Code
$L: 120cm \times 2.5cm$	LE8104

The Rope lead is made from a strong and durable nylon material that is weather proof and easily cleaned. The nylon is soft to touch adding comfort for the handler.

Rope Lead Green	Code			G
S: 120cm x 0.6cm				
M: 110cm x 1cm				
L: 100cm x 1.4cm		Marian Maria		
Rope Lead Brown	Code			
S: 120cm x 0.6cm	LE5102			
M: 110cm x 1cm	LE5103			
L: 100cm x 1.4cm	LE5104		SOME STATES	
D I 1D	0.1.			
Rope Lead Beige S: 120cm x 0.6cm	Code	The second second		11 - 2
	LE5202			
M: 110cm x 1cm	LE5203	William Control		
L: 100cm x 1.4cm	LE5204			
Rope Lead Black	Code		P	
S: 120cm x 0.6cm	LE5302			
M: 110cm x 1cm	LE5303			
L: 100cm x 1.4cm	LE5304		 200	
Rope Lead Burgundy	Code			4 3
S: 120cm x 0.6cm	LE5402			
M: 110cm x 1cm	LE5403	W.		
L: 100cm x 1.4cm	LE5404	A CONTRACTOR OF THE PARTY OF TH		
				THE REAL PROPERTY.

The Rope Slip lead is made from a strong and durable nylon material that is weather proof and easily cleaned. The nylon is soft to touch adding comfort for the handler. The slip lead is designed as a quick easy way to control your dog without the need for a collar. The slip ring sits between a leather adjustable stopper to prevent your dog slipping the lead and an adjustable knot to prevent choking when pulling.





The Double Leather Lead is produced from strong cow leather that is amazingly soft. The collars are made using double leather that is hand stitched. This gives more strength and comfort to your dog.



GENUINE LEATHER



Double Leather Collar Black	Code
S: 21-27cm x 12mm	CO9302
M: 27-36cm x 16mm	CO9303
L: 37-46cm x 22mm	CO9304



Double Leather Collar Brown	Code
S: 21-27cm x 12mm	CO9202
M: 27-36cm x 16mm	CO9203
L: 37-46cm x 22mm	CO9204



Double Leather Collar Gr	ey Code
S: 21-27cm x 12mm	CO9502
M: 27-36cm x 16mm	CO9503
L: 37-46cm x 22mm	CO9504



Double Leather Lead Black	Code
S: 120cm x 12mm	LE9302
M: 100cm x 16mm	LE9303



Double Leather Lead Brown	Code
S: 120cm x 12mm	LE9202
M: 100cm x 16mm	LE9203



Double Leather Lead Grey	Code
S: 120cm x 12mm	LE9502
M: 100cm x 16mm	LE9503



Double Leather Collar Red	Code
S: 21-27cm x 12mm	CO9602
M: 27-36cm x 16mm	CO9603
L: 37-46cm x 22mm	CO9604



Double Leather Collar Pink	Code
S: 21-27cm x 12mm	CO9402
M: 27-36cm x 16mm	CO9403
L: 37-46cm x 22mm	CO9404



Double Leather Lead Red	Code
S: 120cm x 12mm	LE9602
M: 100cm x 16mm	LE9603



Double Leather Lead Pink	Code
S: 120cm x 12mm	LE9402
M: 100cm x 16mm	LE9403

The Rolled Leather Lead and Collar are made with strong cow leather that is extremely soft to touch. They are finished with hand stitching giving an attention to detail that is hard to find. The collars are also provided with strong welded D rings and buckles as well as being riveted to add to their strength. The range is designed to prevent the hair getting caught on the collar.





Rolled Leather Collar Black	Code
XS: 21-27cm x 13mm	CO8601
S: 26-32cm x 13mm	CO8602
M: 31-37cm x 16mm	CO8603
L: 35-41cm x 16mm	CO8604
XL: 40-46cm x 19mm	CO8605
XXL: 43-49cm x 19mm	CO8606



Rolled Leather Collar Brown	Code
XS: 21-27cm x 13mm	CO8501
S: 26-32cm x 13mm	CO8502
M: 31-37cm x 16mm	CO8503
L: 35-41cm x 16mm	CO8504
XL: 40-46cm x 19mm	CO8505
XXL: 43-49cm x 19mm	CO8506



Rolled Leather Lead Black	Code
S: 120cm x 7mm	LE8602
M: 100cm x 9mm	LE8603



Rolled Leather	Code
Lead Brown	Code
S: 120cm x 7mm	LE8502
M: 100cm x 9mm	LE8503



Rolled Leather Collar Red	Code
XS: 21-27cm x 13mm	CO8901
S: 26-32cm x 13mm	CO8902
M: 31-37cm x 16mm	CO8903
L: 35-41cm x 16mm	CO8904
XL: 40-46cm x 19mm	CO8905
XXL: 43-49cm x 19mm	CO8906



Rolled Leather Collar Grey	Code
XS: 21-27cm x 13mm	CO8801
S: 26-32cm x 13mm	CO8802
M: 31-37cm x 16mm	CO8803
L: 35-41cm x 16mm	CO8804
XL: 40-46cm x 19mm	CO8805
XXL: 43-49cm x 19mm	CO8806



Lead Red	Code
S: 120cm x 7mm	LE8902
M: 100cm x 9mm	LE8903



Clean, simple and elegant. The Oakland range of collars combines a strong matte finish leather with the inside of the collar lined with a soft supple padded leather to ensure maximum comfort. A perfect edition for a variety of breeds with Earthbound's trademark quality.





Oakland Leather Collar Black	Code
S: 29-38cm x 25mm	CO9902
M: 36-45cm x 25mm	CO9903
L: 43-52cm x 30mm	CO9904



Oakland Leather Collar Red	Code
S: 29-38cm x 25mm	CO10102
M: 36-45cm x 25mm	CO10103
L: 43-52cm x 30mm	CO10104

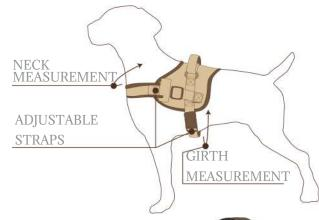


Oakland Leather Collar Brown	Code
S: 29-38cm x 25mm	CO10002
M: 36-45cm x 25mm	CO10003
L: 43-52cm x 30mm	CO10004



The Tweed Harness is made with tweed on the outside and a soft padded neoprene on the inside. There is a handle on top to enable easier handling. The harness is fully adjustable in three different ways for different chest and girth measurements for the dog.







Tweed Harness Green	Code
S: Girth 55cm-71cm x Neck 42cm-49cm	HN0102
M: Girth 60cm-81cm x Neck 47cm-59cm	HN0103
L: Girth 68cm-91cm x Neck 61cm-67cm	HN0104
XL: Girth 73cm-101cm x Neck 72cm-79cm	HN0105



Tweed Harness Beige Code
S: Girth 55cm-71cm x Neck 42cm-49cm HN0202
M: Girth 60cm-81cm x Neck 47cm-59cm HN0203
L: Girth 68cm-91cm x Neck 61cm-67cm HN0204
XL: Girth 73cm-101cm x Neck 72cm-79cm HN0205

The Ox Leather Harness is made from thick, strong and durable cow hide that is soft to touch and comforting for your pet at the same time. The leather is also felt lined for additional cushioning for your pet. The harness is fully adjustable in four different ways for different chest and girth measurements for the dog.





Ox Leather Harness Brown	Code
M: Girth 66cm-79cm x Neck 51cm-67cm	HN0703
L: Girth 81cm-95cm x Neck 65cm-80cm	HN0704



Ox Leather Harness Black	Code
M: Girth 66cm-79cm x Neck 51cm-67cm	HN0803
L: Girth 81cm-95cm x Neck 65cm-80cm	HN0804

EARTHBOUND

PET

Distributore ufficiale Italia

De Wan srl
Piazza San Carlo 132
10121 Torino
email: earthbound@delashop.it
tel. 011 547917 mob. 320 2322870